









Champion's MTO II is changing the way the world uses oil-free compressed air. By developing a compressor that can run 24 hours a day, Champion has eliminated the need for oversizing and back-up units that add unnecessary expense.

# EXPECT THE MOST FROM THE OIL-LESS LEADER.

The craftsmanship of the MTO II is nothing short of the best in the industry. Using the finest materials, and design techniques, Champion now offers a smaller version of the 24-hour a day oil-less compressor that will deliver the clean air you need.



Long lasting cast iron, hard chrome-plated cylinders. PTFE guide rings prevent the pistons from contact, raising efficiency. Sealed anti-friction bearings in the upper and lower connecting rod ends for increased life.



Strong ductile iron crankshafts are mounted with sealed anti-friction bearings in a rugged cast iron crankcase.



Cast iron heads and spring-loaded valves with stainless steel cages, phosphoric bronze seats and Swedish steel discs keep your compressor running cool and offer a longer operating life.



Large aluminum
cooling fan and low
compressor speeds
keep the MTO II
crankcase, cylinders
and heads running
cool, reducing wear
and increasing the life
of the unit.

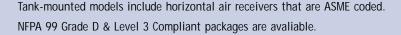
#### TYPICAL PERFORMANCE FOR A MTO II

Pump	Motor HP	Air Delivery CFM @ 100 PSIG	Compressor Speed - RPM
CCE10	1	3.0	588
CCE20	1 1/2	4.5	570
CCE20	2	6.3	680
CCE30	3	9.4	650
CVE50	5	15.6	650

# MTO II

All MTO II compressors are 100% duty cycle, V-belt-driven packaged units with:

- Inlet Air Filter Silencers
- Enclosed Belt Guards
- · Electric Motor
- Discharge Line Unloader Solenoid Valves
- Pressure Relief Valves
- Automatic Start-Stop Controls
- Check Valves
- Interconnecting Wiring and Piping
- Structural Steel Frames





Keeping the MTO II up and running is as simple as checking the machine periodically. And, with no oil or fluids to change, there's little need for costly maintenance.

## DURABILITY.

With the highest reliability in the business, you can be assured that your MTO II will always be up and running, 24 hours a day.

## SERVICE.

Should you need help with your MTO II or have any questions about operation or maintenance, your Champion Service Representative stands ready to serve you.

#### WARRANTY.


All MTO II units are guaranteed with a one-year warranty on the compressor pump and all other parts and components.

#### PARTS.

The 24-hour Champion worldwide parts distribution network can deliver parts and accessories quickly, wherever and whenever they are needed.

### EXPANDABILITY.

Whether you just need a compressor or a complete compressed air system, Champion has the products, service and expertise to get your system designed, fabricated and shipped directly to you.



Base-Mounted Package



Tank-Mounted Simplex Package



Tank-Mounted Duplex Package with Mounted Control Panel


S

Ш

SERI

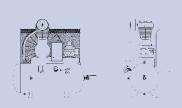
# SPECIFICATIONS

#### BASE MOUNTED




Unit			Римр	CFM DELIVERY*		Bore	STROKE	DIMENSIONS	wT
Model	нР	Римр	RPM	50 PSIG	100 PSIG	DIA IN	IN	LXWXHIN	LBS
B1MT0II	1	CCE10	588	3.3	3.0	2.95	2.17	36 x 22 x 25.5	142
B1.5MTOII	1.5	CCE20	570	6.8	4.5	3.94	2.36	36 x 22 x 30	196
B2MT011	2	CCE20	680	8.2	6.3	3.94	2.36	36 x 22 x 30	201
B3MT011	3	CCE30	650	11.2	9.4	4.72	2.56	36 x 22 x 30	264
B5MT011	5	CVE50	650	17.4	15.6	3.94	2.95	36 x 24 x 28	318

#### SIMPLEX TANK-MOUNTED



	Unit			Римр	CFM DELIVERY*		Bore	STROKE	DIMENSIONS	wT
М	10DEL	нР	Римр	RPM	50 PSIG	100 PSIG	DIA IN	IN	LXWXHIN	LBS
H1	MTOII-3	1	CCE10	588	3.3	3.0	2.95	2.17	38 x 25.5 x 37.5	217
H1	MTOII-6	1	CCE10	588	3.3	3.0	2.95	2.17	48 x 25.5 x 43	337
H1.	5MTOII-3	1.5	CCE20	570	6.8	4.5	3.94	2.36	38 x 25.5 x 42.5	265
H1.	5MTOII-6	1.5	CCE20	570	6.8	4.5	3.94	2.36	48 x 25.5 x 47.5	385
H2	MTOII-3	2	CCE20	680	8.2	6.3	3.94	2.36	38 x 25.5 x 42.5	270
H2	MTOII-6	2	CCE20	680	8.2	6.3	3.94	2.36	48 x 25.5 x 47.5	390
НЗ	MTOII-6	3	CCE30	650	11.2	9.4	4.72	2.56	48 x 25.5 x 47.5	453
H5	MTOII-6	5	CVE50	650	17.4	15.6	3.94	2.95	48 x 25.25 x 45	507

#### **DUPLEX TANK-MOUNTED**



Unit			Римр	CFM DELIVERY*		Bore	STROKE	DIMENSIONS	WT
Model	не	Римр	RPM	50 PSIG	100 PSIG	DIA IN	IN	LXWXHIN	LBS
H1MTOIID-6	1	CCE10	588	6.6	6.0	2.95	2.17	70 x 29 x 43	491
H1MTOIID-8	1	CCE10	588	6.6	6.0	2.95	2.17	70 x 29 x 43	551
H1.5MTOIID-6	1.5	CCE20	570	13.6	9.0	3.94	2.36	70 x 29 x 48	587
H1.5MTOIID-8	1.5	CCE20	570	13.6	9.0	3.94	2.36	70 x 29 x 48	647
H2MT0IID-6	2	CCE20	680	16.4	12.6	3.94	2.36	70 x 29 x 48	597
H2MT0IID-8	2	CCE20	680	16.4	12.6	3.94	2.36	70 x 29 x 48	657
H3MT0IID-8	3	CCE30	650	22.4	18.8	4.72	2.56	70 x 29 x 48	743
H3MT0IID-12	3	CCE30	650	22.4	18.8	4.72	2.56	73 x 22.5 x 52	821
H5MTOIID-8	5	CVE50	650	34.8	31.2	3.94	2.95	70.5 x 29 x 45	851
H5MTOIID-12	5	CVE50	650	34.8	31.2	3.94	2.95	73 x 30.5 x 49.5	929

\*Units tested in accordance with CAGI/PNEUROP acceptance test code PN2CPTC2.

Note: Add 1.0" in height for Vibration Isolators and add 3.50" in length for Ball Valve on tank



Horizontal Receiver

5 Horsepower

Example of how to read model designations:

H5 MTOIID - 12

Series

Duplex

1301 North Euclid Avenue Princeton, Illinois 63156 USA Phone 815/875-3321 Fax 815/872-0421

E-mail: Champion@championpneumatic.com www.championpneumatic.com

Due to Champion's continuing product development program, specifications and materials are subject to change without notice or obligation.





